

Spell It! 1st Class: Differentiation Activities and Flashcards



Introduction

This document contains a number of printable items for Spell It! Ist Class. The purpose of these printables is explained below.

Activities for differentiation

These printable worksheets give teachers/children a menu of options for additional spelling work depending on the child's abilities. It is recommended that children themselves decide which of the activities they would like to do. The activities range from simply writing out the list words using capital letters or in different colours (below-level) to arranging the list words in alphabetical order and writing stories using list words (stretch). This gives the child autonomy to pick the activity that they feel capable of completing and caters to varying abilities within the classroom.

The complete list of worksheets is as follows:

Spelling Dots: children write the list words 3 times using dots and then join the dots together

Capital Letters: children write the list words 3 times using capital letters

Rainbow Words: children write the list words 3 times in different colours

ABC Words: children write the list words in alphabetical order 3 times

Vowels and Consonants: children write the list words using red maker/crayon for vowels and blue for consonants

Rhyming Words: children chose 10 list words and write a rhyming word for each one

Fancy Letters: children write the list words in fancy writing

Word Pyramid: children write each list word in a pyramid

Super Sentences: children write 6 sentences, each containing a list word

Silly Sentences: children write 4 silly sentences, each containing a list word

Draw and Spell: children draw a picture of 6 list words and write the word beneath the picture

Spelling Stories: children write a story using some list words

Teachers can print out multiple copies of each template and store them in the classroom as a bank of worksheets to hand out as required. Children can select their activity and the teacher can give them the corresponding template. The teacher can write/display the unit list words from the book on the IWB or the children can reference the list words for the relevant unit in their book.

Flashcards

These are flashcards containing the list words for each unit in the book that can be printed out and displayed. There are two versions of each set of flashcards – the first set simply lists the words while the second set lists the words but has the focus sound bolded within the word. The purpose of the bolding is to draw children's attention to the focus sound.



Spelling Dots

Write the list words with dots 3 times. Then use a different colour to join the dots together.

1.				
З.				
4.				
5.				
/.				
8.				
10.				
11.				
13.				
14.				
15.				
16.				
		(
FOLE	NS ENGLISH SPELLINGS PROGRAMM	1E SP	'ELL II! J ⁼	



Capital Letters

Write the list words 3 times using capital letters.

1.				
3.				
4.				
5.				
6.				
8.				
9.				
10.				
11.				
12.				
14.				
15.				
16.				
			\odot	
FOLE	NS ENGLISH SPELLINGS PROGRAMM	IE S	PELL IT!	

Name: _____



Rainbow Words

Write the list words using different colours 3 times.

1.			
2.			
3.			
4.			
5.			
6			
0.			
7.			
8.			
9.			
10.			
12.			
13.			
14.			
15.			
16.			
		\odot \odot	
FOLE	NS ENGLISH SPELLINGS PROGRAMMI		
		·)	

ABC Words

Write the list words in alphabetical order 3 times.

abcd efghijklmnopqrstuvwxyz

1.	 	
2.	 	
4.	 	
5.	 	
6.	 	
ο.	 	
9.	 	
10.	 	
11.		
13.	 	
14.	 	
15.	 	
	 \odot \odot	

Name: _____



Vowels and Consonants

Write the list words with red vowels and blue consonants 3 times.

1.			
З.			
4.			
5.			
7.			
8.			
9.			
10.			
11.			
12.			
13.			
14.			
15.			
16.			
	VS ENGLISH SPELLINGS PROGRAMME	\odot	
		· · · · · · · · · · · · · · · · · · ·	

Name: _____

Spell It!

Rhyming Words

Chose 10 list words. Write a word that rhymes with each one. E.g. cat, mat.


	List Word	Rhyming Word
1.		
2.		
3.		
4.		
5.		
6.		
7.		
8.		
9.		
10.		



Spell It!

Fancy Letters

Write the list words in your neatest writing and then in your fanciest writing.

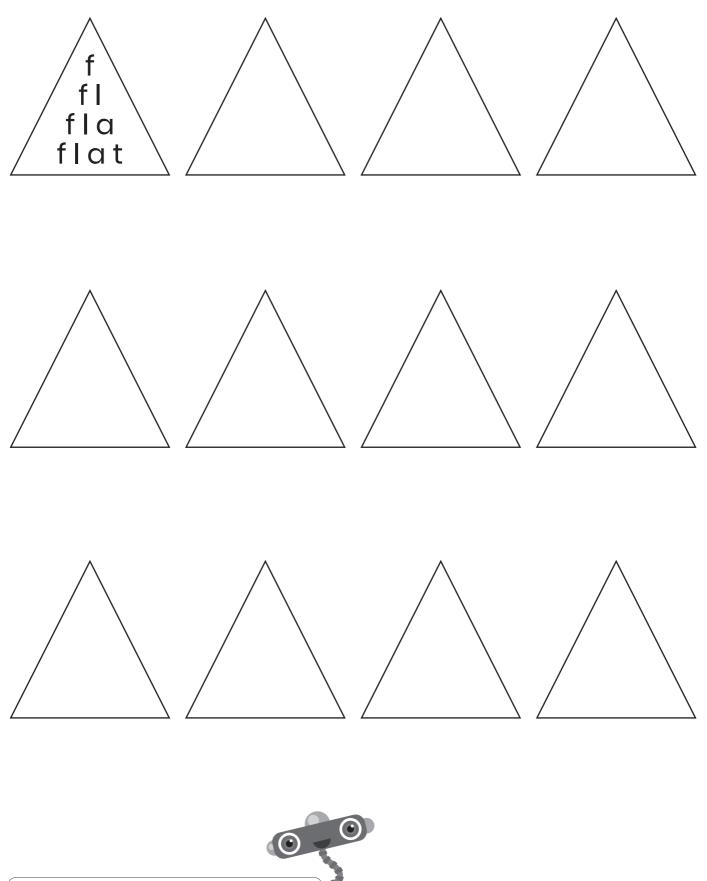


Name: _

Spell It!

Spelling Pyramid

Write 11 list words in a pyramid, e.g. flat:





Super Sentences

Chose 6 list words. Write a sentence for each one.

1.	
2	
Ζ.	
3.	
4.	
5.	
6.	





Silly Sentences

Write 4 silly sentences using some list words.

1.	
2.	
3.	
4.	
T	




Name: _____



Draw and Spell

Draw a picture for 6 of the list words and write each word.





Spelling Stories

Write a short story using as many list words as you can.






Add Them Up

Write the list words. Add up the value of each.

Vowels = 4 points Consonants = 2 points



FOLENS ENGLISH SPELLINGS PROGRAMME | SPELL IT!



bat
cat
hat
pat
and
an
then
banana

Unit 1: List Word Flashcards



FOLENS ENGLISH SPELLINGS PROGRAMME | SPELL IT!



b a d	b a t
d a d	c a t
m a d	h a t
sad	p a t
cap	and
m a p	an
m a n	then
p a n	banana

Unit 1: List Word Flashcards





Unit 2: List Word Flashcards

get	net
pet	wet
den	hen
pen	ten
bed	red
leg	peg
said	to
at	seven





Unit 2: List Word Flashcards

g e t	n e t
p e t	wet
den	hen
p e n	ten
b e d	red
leg	p e g
said	to
at	seven





Unit 3: List Word Flashcards

lip	hip
rip	sip
bin	pin
tin	win
fit	sit
kid	lid
it	is
did	sister





Unit 3: List Word Flashcards

lip	hip
rip	sip
bin	pin
tin	win
fit	sit
kid	lid
it	is
did	sister





Unit 4: List Word Flashcards

cot	dot
hot	pot
dog	fog
jog	log
hop	mop
job	sob
me	not
on	along





Unit 4: List Word Flashcards

cot	dot
h o t	p o t
dog	f o g
j o g	log
h o p	m o p
job	sob
me	not
on	along



FOLENS ENGLISH SPELLINGS PROGRAMME | SPELL IT!



sun	run
fun	bun
rug	hug
bug	tug
nut	hut
cub	tub
here	you
are	pumpkin

Unit 5: List Word Flashcards



FOLENS ENGLISH SPELLINGS PROGRAMME | SPELL IT!



sun	run
f u n	bun
rug	h u g
b u g	t u g
n u t	h u t
cub	tub
here	you
are	p u mpkin

Unit 5: List Word Flashcards







clap	clip
club	clam
flap	flat
flip	flop
plan	plod
plug	plum
no	go
SO	clock

Unit 6: List Word Flashcards





Unit 6: List Word Flashcards

clap	clip
club	clam
flap	flat
flip	flop
plan	plod
plug	plum
no	go
SO	clock



FOLENS ENGLISH SPELLINGS PROGRAMME | SPELL IT!



drab	drip
drop	drum
grab	grim
grip	grub
trap	trim
trip	trot
be	he
we	grumpy

Unit 7: List Word Flashcards



FOLENS ENGLISH SPELLINGS PROGRAMME | SPELL IT!



drab	drin
UIUD	drip
drop	drum
grab	grim
gr ip	grub
trap	trim
trip	trot
be	he
we	grumpy

Unit 7: List Word Flashcards





Unit 8: List Word Flashcards

stag	step
stem	stop
fast	last
best	nest
list	mist
dust	must
one	two
three	stork





Unit 8: List Word Flashcards

stag	step
stem	stop
fa st	last
be st	ne st
li st	mi st
dust	must
one	two
three	stork

